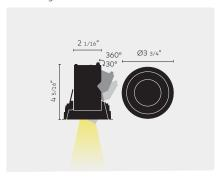
## kreon ato



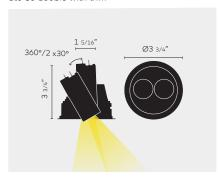
## kreon ato

## ato 80 single with trim



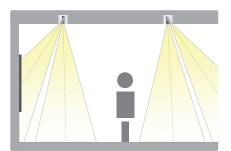
**Applications** 

## ato 80 double with trim



Applications	downlight by placing the adjustable lamp on the front and by showcasing the design using different finishes. Repositioning the light source to the front increases the efficiency and range of the light without compromising on comfort. The characteristic anti-glare snoot and aluminium optics contribute to ensuring this comfort. kreon ato is available in single or double. With its innovative design comprising two adjustable spotlights in a single aperture, kreon ato 80 twin is a smart solution for better focused light. In this way, different layers of light may be emitted from a single point.
Mounting	Recessed luminaires for ceilings. 360° Rotation and 30° inclination Available with trim or in-line and with or without shadow gap.
Optical system / LED's	kreon ato 80 single produces 1150 delivered lumens, 12 W and fixture efficacy of +96lm/W. kreon ato 80 double produces 2x370lm delivered lumens, 2x 6.5W and fixture efficacy of +55lm/W. A choice of (2) beam anles - Flood 30° or Wide Flood 40°. Optional glare preventers and diffusing lenses can be an additional control of brightness.
Color temperatures / CRI	2700K or 3000K. CRI 90+
Controls / Dimming	Various dimming options available. Backboxes available.
Louver / Lamphead	kreon ato is available in white or black louver finish and then a choice of lamphead finishes in white or black.
ETL / UL	Tested and approved by either ETL or UL for installation in the US and Canada. IP20 rated.

kreon ato 80 is a circular projector light used as a recessed



■ Various finishes to choose from - go to website to see all variations and finishes.

